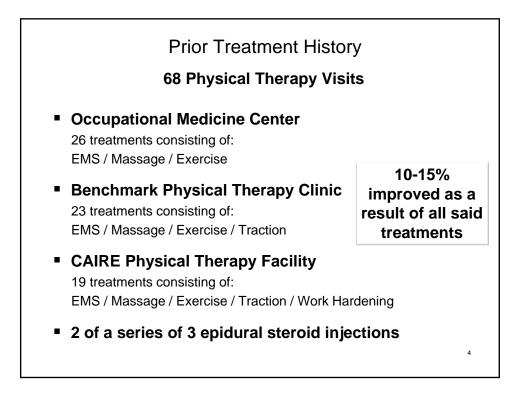
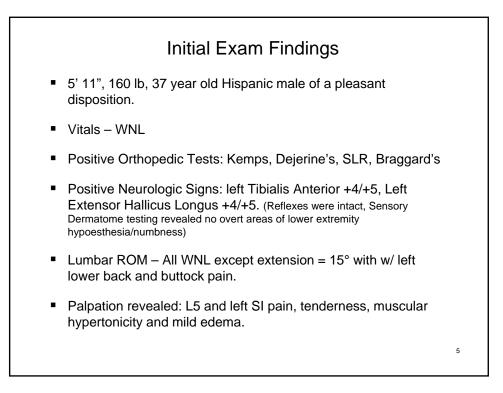


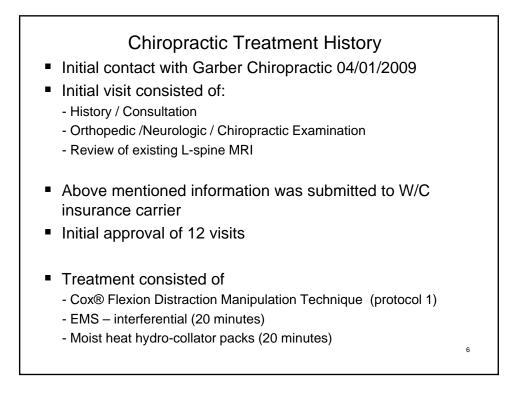
3

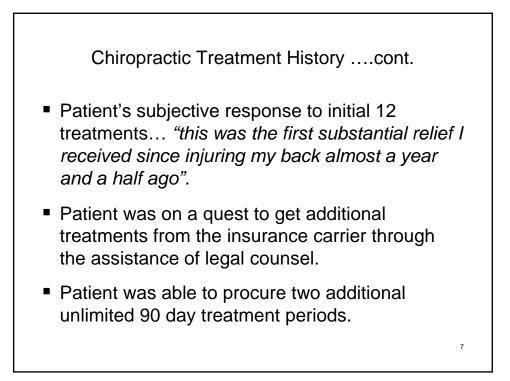
Patient's Initial Subjective Complaints

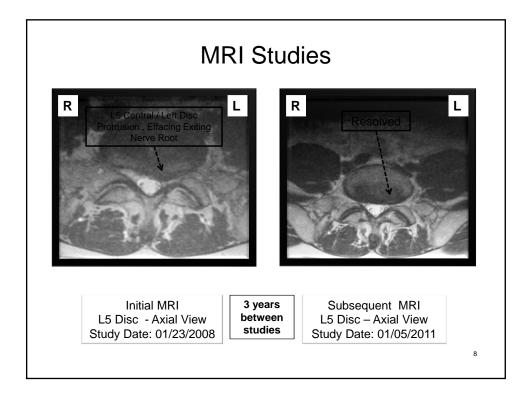
- Left sided lower back pain
- Left buttock pain
- Left lateral calf/ankle pain
- Inability to sit for more than 15-30 minutes
- Inability to ride in a car for more than 15-30 minutes
- Inability to lift as much as a grocery sack with out exacerbation of back and leg pain.
- Continually having to lay on the flat, carpeted living room floor if he sat or rode in a car too long
- Fear of movement or activity

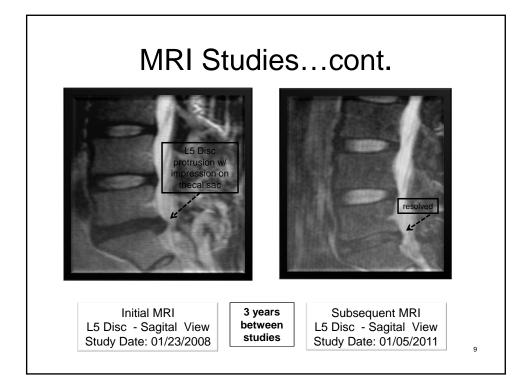


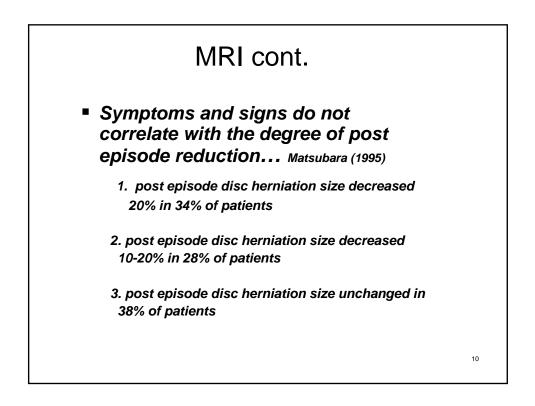






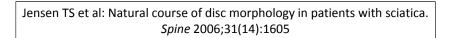






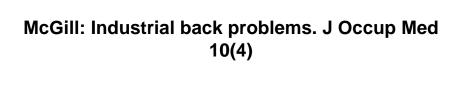
11

12



154 pre and post MRI done 14 months apart after 8 weeks of conservative care

- 90% still showed the symptomatic disc level
- 47% of the symptomatic discs showed a reduction in size
- 49% were unchanged
- 4% were larger
- Men respond best
- 12 of the patients went to surgery



- 50% return to work after 6 months off
- 20% return to work after 1 year off
- none return to work after 2 years off

13

Final Outcome

- Patient was dismissed at MMI on 11/15/2010
- At the time all Orthopedic and Neurologic signs were negative
- Patient had returned to an active life style which included swimming and working out 3 days per week.
- Residual minor left sided lower back pain along with recurring left sided lateral calf pain.
- Impairment Rating by an Orthopedic surgeon: PERMANENT PARTIAL IMPAIRMENT RATING of 13% whole person

